30 Documentation

Objectives

The objectives of this chapter are to describe the different types of documentation that may have to be produced for large software systems and to present guidelines for producing high-quality documents. When you have read the chapter, you will:

understand why it is important to produce some system documentation, even when agile methods are used for system development;

understand the standards that are important for document production;

have been introduced to the process of professional document production.

Contents

- 30.1 Process documentation
- 30.2 Product documentation
- 30.3 Document quality
- 30.4 Document production

Large software development projects, irrespective of application, generate a large amount of associated documentation. If this were all to be printed, the documentation would probably fill several filing cabinets for moderately large systems; for very large critical systems, that must be externally certified, it may fill several rooms. A high proportion of software process costs, especially for regulated systems, is incurred in producing this documentation. Furthermore, documentation errors and omissions can lead to errors by end-users and consequent system failures with their associated costs and disruption. Therefore, managers and software engineers should pay as much attention to documentation and its associated costs as to the development of the software itself.

The documents associated with a software project and the system being developed have a number of associated requirements:

- 1. They should act as a communication medium between members of the development team.
- 2. They should be an information repository to be used by maintenance engineers.
- 3. They should provide information for management to help them plan, budget and schedule the software development process.
- 4. Some of the documents should tell users how to use and administer the system.
- 5. They may be essential evidence to be presented to a regulator for system certification.

Satisfying these requirements requires different types of document from informal working documents through to professionally produced user manuals. Software engineers are usually responsible for producing most of this documentation although professional technical writers may assist with the final polishing of externally released information.

For large projects, it is usually the case that documentation starts being generated well before the development process begins. A proposal to develop the system may be produced in response to a request for tenders by an external client or in response to other business strategy documents. For some types of system, a comprehensive requirements document may be produced which defines the features required and expected behavior of the system. During the development process itself, all sorts of different documents may be produced – project plans, design specifications, test plans etc.

The set of documents that you have to produce for any system depends on the contract with the client for the system, the type of system being developed and its expected lifetime, the culture and size of the company developing the system and the development schedule that it expected. However, documentation produced during a software project normally falls into two classes:

- 1. *Process documentation* These documents record the process of development and maintenance. Plans, schedules, process quality documents and organizational and project standards are process documentation.
- 2. *Product documentation* This documentation describes the product that is being developed. System documentation describes the product from the point of view of the engineers developing and maintaining the system; user documentation provides a product description that is oriented towards system users.

Process documentation is produced so that the development of the system can be managed and is an essential component of plan-driven approaches to software engineering. An important goal of agile approaches is to minimize the amount of process documentation produced as this adds overhead without contributing to the functionality of the system being developed.

Product documentation is used after the system is operational but is also essential for management of the system development. The creation of a document, such as a system specification, may represent an important milestone in the software development process.

An argument that is made by proponents of agile methods is that the requirement for documentation is one of the major problems with 'traditional' software processes. It costs a lot and takes a lot of time to produce and maintain the documentation and this, inevitably, slows down system production. They argue that as requirements change so quickly, documentation is out-of-date almost as soon as it is written and so is, essentially, worthless.

I have a great deal of sympathy for this view. It is often the case that documentation is unread and out of date and, as I discuss in the next section, I think that it is possible to minimize the amount of process documentation required. However, there is still a need to produce product documentation, which describes the system to users and potential system buyers. This product documentation may be user manuals that can be printed or may be web-based documentation that describes the system features and how they can be used.

When systems are developed by distributed teams, especially if these are in different countries, the informal communication mechanisms favoured by agile methods such as regular, short meetings, may not work effectively and more formal written documentation may be needed to facilitate developer communication. The contract between a contractor and sub-contractors may specify the documentation that will be produced by the contractor and the corresponding documentation generated by each sub-contractor.

Documentation may also be required for long-lifetime systems, irrespective of the development technique used. The critical documentation for such systems is not necessarily detailed information about the system design – rather, it is documentation about the critical dependencies in these systems and the rationale for the design decisions that have been made. So, in situations where you rely on other systems, you should always document the systems and the features used. Then, if changes to these systems are made and problems occur, these can be located and, hopefully, quickly repaired.

30.1 Process documentation

Effective management requires the process being managed to be visible. Because software is intangible and the software process involves apparently similar cognitive tasks rather than obviously different physical tasks, the only way this visibility can be achieved is through the use of process documentation.

Process documentation falls into a number of categories:

- 1. *Plans, estimates and schedules* These are documents produced by managers which are used to predict and to control the software process.
- 2. *Reports* These are documents which report how resources were used during the process of development.
- 3. *Standards* These are documents which set out how the process is to be implemented. These may be developed from organizational, national or international standards.
- 4. *Working papers* These are often the principal technical communication documents in a project. They record the ideas and thoughts of the engineers working on the project, are interim versions of product documentation, describe implementation strategies and set out problems which have been identified. They often, implicitly, record the rationale for design decisions.
- 5. *E-mail messages, wikis, etc.* These record the details of everyday communications between managers and development engineers.

The major characteristic of process documentation is that most of it becomes outdated. Plans may be drawn up on a weekly, fortnightly or monthly basis. Progress will normally be reported weekly. Memos record thoughts, ideas and intentions which inevitably change.

Although of interest to software historians, much of this process information is of little real use after it has gone out of date and there is not normally a need to preserve it after the system has been delivered. For this reason, advocates of agile methods argue that projects should minimize the amounts of documentation, including process documentation, that should be produced.

For internal projects, rather than projects for an external customer, it is usually possible to radically reduce the amount of process documentation by using regular meetings to update the team on the progress of the work and to share information through discussions rather than documents. However, when the project is being carried out for an external customer, the amount of process documentation required depends on:

- 1. *The contractual arrangements between the customer and the supplier* The contract may specify that some process documentation, such as project plans, must be produced and made available to the customer.
- 2. The attitude of the developers to contractual risk Process documentation records what went on during the process and, if the developers are concerned that their work practices may be challenged in court, they may

wish to produce process documentation so that they can defend the approach that they have taken to the work.

3. *The regulatory requirements* If a system is externally regulated and has to be certified before it is used, the regulator may require the production of process documentation to demonstrate that good practice has been followed in the development of the system.

There are some process documents that are particularly useful as the software evolves in response to new requirements. For example, test schedules are of value during software evolution as they act as a basis for re-planning the validation of system changes. Of course, automated tests are even better as these can be re-run as the system is changed.

Working papers, which explain the reasons behind design decisions (design rationale), are also valuable as they discuss design options and choices made. Access to this information helps avoid making changes which conflict with these original decisions. Ideally, of course, the design rationale should be extracted from the working papers and separately maintained. Unfortunately this hardly ever happens.

30.2 Product documentation

Product documentation is concerned with describing the delivered software product. Unlike most process documentation, it has a relatively long life. It must evolve in step with the product that it describes. Product documentation includes user documentation, which tells users how to use the software product, and system documentation, which is principally intended for maintenance engineers.

30.2.1 User documentation

Users of a system are not all the same. The producer of documentation must structure it to cater for different user tasks and different levels of expertise and experience. It is particularly important to distinguish between end-users and system administrators:

- 1. End-users use the software to assist with some task. This may be flying an aircraft, managing insurance policies, writing a book, etc. They want to know how the software can help them. They are not interested in computer or administration details.
- 2. System administrators are responsible for managing the software used by end-users. This may involve acting as an operator if the system is a large mainframe system, as a network manager is the system involves a network of workstations or as a technical guru who fixes end-users software problems and who liaises between users and the software supplier.

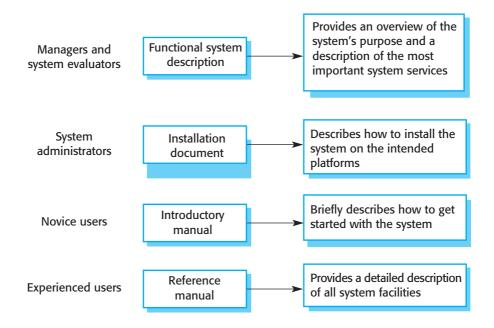


Figure 30.1: Types of documentation and document users To cater for these different classes of user and different levels of user expertise, several documents (or perhaps chapters in a single document) should be delivered with the software system (Figure 30.1).

The functional description of the system outlines the system requirements and briefly describes the services provided. This document should provide an overview of the system. Users should be able to read this document with an introductory manual and decide if the system is what they need.

The system installation document is intended for system administrators. It should provide details of how to install the system in a particular environment. It should contain a description of the files included in the system and the minimal hardware configuration required. The permanent files which must be established, how to start the system and the configuration dependent files which must be changed to tailor the system to a particular host system should also be described. The use of automated installers for PC software has meant that some suppliers see this document as unnecessary. In fact, it is still required to help system managers discover and fix problems with the installation.

The introductory manual should present an informal introduction to the system, describing its 'normal' usage. It should describe how to get started and how end-users might make use of the common system facilities. It should be liberally illustrated with examples. Inevitably beginners, whatever their background and experience, will make mistakes. Easily discovered information on how to recover from these mistakes and restart useful work should be an integral part of this document.

The system reference manual should describe the system facilities and their usage, should provide a complete listing of error messages and should describe how to recover from detected errors. It should be complete. Formal descriptive techniques may be used. The style of the reference manual should not be unnecessarily pedantic and turgid, but completeness is more important than readability.

A more general system administrator's guide should be provided for some types of system such as command and control systems. This should describe the messages generated when the system interacts with other systems and how to react to these messages. If system hardware is involved, it might also explain the operator's task in maintaining that hardware. For example, it might describe how to add new hardware to the system or diagnose hardware faults.

As well as manuals, other, easy-to-use documentation might be provided. A quick reference card listing available system facilities and how to use them is particularly convenient for experienced system users. This can be supplied as a short on-line document that can be permanently on display on the user's screen.

There has been a tendency over the past few years to cut documentation costs by eliminating user manuals and replacing these with on-line help systems. These break down user information into simple chunks associated with features of the system. Unfortunately, these systems suffer from a number of problems:

- 1. They lack 'browsability' in that they assume that user's have a specific feature that they are interested in and wish to go immediately to the description of that feature. In many cases, however, users are interested in the set of features that are available and wish to have a general overview of the system. This can be gained from a sequential document such as a user manual but is much more difficult with a system that is implemented as linked, discrete chunks of information.
- 2. They are feature oriented rather than problem-oriented. Users who have a specific problem to address cannot find out how to do this if they do not understand the system features that they might use to solve the problem.

On-line systems are, of course, useful but they are not a substitute for well-written user manuals.

30.2.2 System documentation

System documentation includes all of the documents describing the system itself from the requirements specification to the final acceptance test plan. Documents describing the design, implementation and testing of a system are essential if the program is to be understood and maintained. Like user documentation, it is important that system documentation is structured, with overviews leading the reader into more formal and detailed descriptions of each aspect of the system.

For large systems that are developed to a customer's specification, the system documentation should include:

- 1. The requirements document and an associated rationale.
- 2. A document describing the system architecture.
- 3. For each program in the system, a description of the architecture of that program.

- 4. For each component in the system, a description of its functionality and interfaces.
- 5. Program source code listings, which should be commented where the comments should explain complex sections of code and provide a rationale for the coding method used. If meaningful names are used and a good, structured programming style is used, much of the code should be self-documenting without the need for additional comments. This information is now normally maintained electronically rather than on paper with selected information printed on demand from readers.
- 6. Validation documents describing how each program is validated and how the validation information relates to the requirements. These may be required for the quality assurance processes in the organization.
- 7. A system maintenance guide, which describes known problems with the system, describes which parts of the system are hardware and software dependent and which describes how evolution of the system has been taken into account in its design.

A common system maintenance problem is ensuring that all representations are kept in step when the system is changed. To help with this, the relationships and dependencies between documents and parts of documents should be recorded in a document management system.

For smaller systems and systems that are developed as software products, system documentation is usually less comprehensive. Schedule pressures on developers mean that documents are simply never written or, if written, are not kept up to date. These pressures are sometimes inevitable but, in my view, at the very least you should always try to maintain a specification of the system, an architectural design document and the program source code.

Unfortunately, documentation maintenance is often neglected. Documentation may become out of step with its associated software, causing problems for both users and maintainers of the system. The natural tendency is to meet a deadline by modifying code with the intention of modifying other documents later.

Often, pressure of work means that this modification is continually set aside until finding what is to be changed becomes very difficult indeed. The best solution to this problem is to support document maintenance with software tools which record document relationships, remind software engineers when changes to one document affect another and record possible inconsistencies in the documentation. Such a system is described by Garg and Scacchi (1990).

30.3 Document quality

Document quality is as important as program quality. Without information on how to use a system or how to understand it, the utility of that system is degraded.

Component	Description
Identification data	Data such as a title and identifier that uniquely identifies the document.
Table of contents	Chapter/section names and page numbers.
List of illustrations	Figure numbers and titles
Introduction	Defines the purpose of the document and a brie summary of the contents
Information for use of the documentation	Suggestions for different readers on how to use the documentation effectively.
Concept of operations	An explanation of the conceptual background to the use o the software.
Procedures	Directions on how to use the software to complete the tasks that it is designed to support.
Information on software commands	A description of each of the commands supported by the software.
Error messages and problem resolution	A description of the errors that can be reported and how to recover from these errors.
Glossary	Definitions of specialized terms used.
Related information sources	References or links to other documents that provide additional information
Navigational features	Features that allow readers to find their current location and move around the document.
Index	A list of key terms and the pages where these terms are referenced.
Search capability	In electronic documentation, a way of finding specific terms in the document.

Achieving document quality requires management commitment to document design, standards, and quality assurance processes. Producing good documents is neither easy nor cheap and many software engineers find it more difficult that producing good quality programs.

Unfortunately, much computer system documentation is badly written, difficult to understand, out-of-date or incomplete. Although the situation is improving, many organizations still do not pay enough attention to producing system documents, which are well-written pieces of technical prose.

30.3.1 Document structure

Figure 30.2 Suggested components in a software user document

> The document structure is the way in which the material in the document is organized into chapters and, within these chapters, into sections and sub-sections. Document structure has a major impact on readability and usability and it is important to design this carefully when creating documentation. As with software systems, you should design document structures so that the different parts are as independent as possible. This allows each part to be read as a single item and reduces problems of cross-referencing when changes have to be made.




Figure 30.3 An example of a document cover

Structuring a document properly also allows readers to find information more easily. As well as document components such as contents lists and indexes, well-structured documents can be skim read so that readers can quickly locate sections or sub-sections that are of most interest to them.

The IEEE standard for user documentation (IEEE, 2001) proposes that the structure of a document should include the components shown in Figure 30.2. The standard makes clear that these are desirable or essential features of a document but makes clear that the ways in which these components are provided depends on the designers of the documentation. Some (such as a table of contents) are clearly separate sections; other components such as navigational features will be found throughout the document.

As I discuss in the next section, this IEEE standard is a generic standard and, if the use of this standard is mandated, then all of these components must be included. However, many organizations will use the standard as a guide and will not necessarily include all of the components shown in Figure 30.2. In such circumstances, there are some minimal structuring guidelines that I believe should always be followed:

1. All documents, however short, should have a cover page which identifies the project, the document, the author, the date of production, the type of document, configuration management and quality assurance information, the intended recipients of the document, and the confidentiality class of the document. It should also include information for document retrieval (an abstract or keywords) and a copyright notice. Figure 30.3 is an example of a possible front cover format.

- 2. Documents that are more than a few pages long should be divided into chapters with each chapter structured into sections and sub-sections. A contents page should be produced listing these chapters, sections and sub-sections. A consistent numbering scheme for chapters, sections and sub-sections should be defined and chapters should be individually page numbered (the page number should be *chapter-page*). This simplifies document change as individual chapters may be replaced without re-printing the whole document.
- 3. If a document contains a lot of detailed, reference information it should have an index. A comprehensive index allows information to be discovered easily and can make a badly written document usable. Without an index, reference documents are virtually useless.
- 4. If a document is intended for a wide spectrum of readers who may have differing vocabularies, a glossary should be provided which defines the technical terms and acronyms used in the document.

Document structures are often defined in advance and set out in documentation standards. This has the advantage of consistency although it can cause problems. Standards may not be appropriate in all cases and an unnatural structure may have to be used if standards are thoughtlessly imposed.

30.3.2 Writing style

Standards and quality assessment are essential if good documentation is to be produced but document quality is fundamentally dependent on the writer's ability to construct clear and concise technical prose. In short, good documentation requires good writing.

Writing documents well is neither easy nor is it a single stage process. Written work must be written, read, criticized and then rewritten until a satisfactory document is produced. Technical writing is a craft rather than a science but some broad guide-lines about how to write well are:

- 1. Use active rather than passive tenses It is better to say 'You should see a flashing cursor at the top left of the screen' rather than 'A flashing cursor should appear at the top left of the screen'.
- 2. Use grammatically correct constructs and correct spelling To boldly go on splitting infinitives (like this) and to misspell words (like mispell) irritates many readers and reduces the credibility of the writer in their eyes. Unfortunately, English spelling is not standardized and both British and American readers are sometimes irrational in their dislike of alternative spellings.
- 3. *Do not use long sentences that present several different facts* It is better to use a number of shorter sentences. Each sentence can then be assimilated on

its own. The reader does not need to maintain several pieces of information at one time to understand the complete sentence.

- 4. *Keep paragraphs short* As a general rule, no paragraph should be made up of more than seven sentences. Our capacity for holding immediate information is limited. In short paragraphs, all of the concepts in the paragraph can be maintained in our short-term memory, which can hold about 7 chunks of information.
- 5. *Don't be verbose* If you can say something in a few words do so. A lengthy description is not necessarily more profound. Quality is more important then quantity.
- 6. Be precise and define the terms which you use Computing terminology is fluid and many terms have more than one meaning. If you use terms like *module* or *process* make sure that your definition is clear. Collect definitions in a glossary.
- 7. *If a description is complex, repeat yourself* It is often a good idea to present two or more differently phrased descriptions of the same thing. If readers fail to completely understand one description, they may benefit from having the same thing said in a different way.
- 8. *Make use of headings and sub-headings* These break up a chapter into parts which may be read separately. Always ensure that a consistent numbering convention is used.
- 9. *Itemize facts wherever possible* It is usually clearer to present facts in a list rather than in a sentence. Use textual highlighting (italics or underlining) for emphasis.
- 10. Do not refer to information by reference number alone Give the reference number and remind the reader what that reference covered. For example, rather than say 'In section 1.3 ...' you should say 'In section 1.3, which described management process models, ...'

Documents should be inspected in the same way as programs. During a document inspection, the text is criticized, omissions pointed out and suggestions made on how to improve the document. In this latter respect, it differs from a code inspection which is an error finding rather than an error correction mechanism.

As well as personal criticism, you can also use grammar checkers which are incorporated in word processors. These checkers find ungrammatical or clumsy uses of words. They identify long sentences and paragraphs and the use of passive rather than active tenses. These checkers are not perfect and sometimes they use outmoded style rules or rules which are specific to one country. Nevertheless, because they often check style as you are typing, they can help identify phrases which could be improved.

30.3.3 Documentation standards

Documentation standards act as a basis for document quality assurance. Documents produced according to appropriate standards have a consistent appearance, structure and quality. I have already introduced the IEEE standard for user documentation in the previous section and will discuss this standard in more detail shortly. However, it is not only standards that focus on documentation that are relevant. Other standards that may be used in the documentation process are:

- 1. *Process standards* These standards define the process that should be followed for high-quality document production.
- 2. *Product standards* These are standards that govern the documents themselves e.g. their organization and structure.
- 3. *Interchange standards* Virtually all documents are now stored in electronic formats. However, these may be developed at different times using different systems so interchange standards are required to ensure that all electronic copies of documents are compatible.

Standards are, by their nature, designed to cover all cases and, consequently, can sometimes seem unnecessarily restrictive. It is therefore important that, for each project, the appropriate standards are chosen and modified to suit that particular project. Small projects developing systems with a relatively short expected lifetime need different standards from large software projects where the software may have to be maintained for 10 or more years.

Process standards

Process standards define the approach to be taken in producing documents. This generally means defining the software tools which should be used for document production and defining the quality assurance procedures which ensure that high-quality documents are produced.

Document process quality assurance standards must be flexible and must be able to cope with all types of document. In some cases, where documents are simply working papers or memos, no explicit quality checking is required. However, where documents are formal documents, that is, when their evolution is to be controlled by configuration management procedures, a formal quality process should be adopted. Figure 3 illustrates one possible process.

Drafting, checking, revising and re-drafting is an iterative process which should be continued until a document of acceptable quality is produced. The acceptable quality level will depend on the document type and the potential readers of the document.

Product standards

Product standards apply to all documents produced in the course of the software development. Documents should have a consistent appearance and, documents of the same class should have a consistent structure. Document standards are project-specific but should be based on more general organizational standards.

Examples of product standards which should be developed are:

- 1. *Document identification standards* As large projects typically produce thousands of documents, each document must be uniquely identified. For formal documents, this identifier may be the formal identifier defined by the configuration manager. For informal documents, the project manager should define the style of the document identifier.
- 2. *Document structure standards* As discussed in the previous section, there is an appropriate structure for each class of document produced during a software project. Structure standards should define this organization. They should also specify the conventions used for page numbering, page header and footer information, and section and sub-section numbering.
- 3. *Document presentation standards* Document presentation standards define a 'house style' for documents and they contribute significantly to document consistency. They include the definition of fonts and styles used in the document, the use of logos and company names, the use of color to highlight document structure, etc.
- 4. *Document update standards* As a document is changed to reflect changes in the system, a consistent way of indicating these changes should be used. These might include the use of different colors of cover to indicate a new document version and the use of change bars to indicate modified or deleted paragraphs. These can be added automatically by most word processing systems. The web site providing access to the documents should link to all versions and should clearly indicate which is the most recent version of the document.

Document standards should apply to all project documents and to the initial drafts of user documentation. In many cases, however, user documentation has to be presented in a form appropriate to the user rather than the project and it should be recast into that form during the production process.

Interchange standards

Document interchange standards are important as more and more documents are produced in electronic format as well as or instead of on paper. Problems that commonly arise when interchanging documents are:

- 1. Documents developed in different countries may use different character sets.
- 2. Different versions of word processing software may be incompatible so that newer documents cannot be read by previous versions of the software. There may be slight variations in the implementation of features, which results in layout changes in existing documents.
- 3. If organizations merge, their document interchange standards may be incompatible.
- 4. Supplementary programs and add-ins (e.g. a bibliography manager) may not be used across an organization.

For documentation that is delivered with a software system, the Adobe Portable Document Format (PDF) is normally used. However, when documents are exchanged by the development team and drafts are circulated within an organization these are often in the format of whatever word processor is used (often Microsoft Word but sometimes Open Office, Google Docs or Latex).

Assuming that the use of a standard word processor and graphical editing system is mandated in the process standards, interchange standards define the conventions for using these tools. The use of interchange standards, allows documents to be transferred electronically and re-created in their original form.

Interchange standards are more than simply an agreement to use a common version of a system for document production. Examples of interchange standards include the use of an agreed standard macro set if a text formatting system is used for document production or the use of a standard style sheet for a word processor. Interchange standards may also limit the fonts and text styles used because of differing printer and display capabilities.

30.3.4 The IEEE standard for user documentation

The first IEEE standard for user documentation (IEEE, 1987) was produced in 1987 and, at the time of writing, a new draft of this standard is being prepared for publication (IEEE, 2001).

Like all standards, this standard encapsulates wisdom and experience about software documentation and proposes a structure for user documentation. Using this structure as a basis, the standard discusses the content of software user documentation and proposes formatting standards for these documents.

I have already covered the documentation structure proposed by the latest version of the standard. To illustrate the formatting advice in the standard, here are some quotations from the current draft standard of good practice:

The documentation should be provided in media and formats that allow its use by those with vision, hearing or other physical limitation.

A description of how to print the electronic documentation should be included in both the electronic and the printed documentation.

Because some users cannot distinguish between colors, documentation should provide text cues rather than using colors such as red and green as the only way to convey meaning.

Warnings, cautions and notes shall be displayed in a consistent format that is readily distinguishable from ordinary text or instructional steps.

Documentation formats for user-entered commands or codes shall clearly distinguish between literals (to be input exactly as shown) and variables (to be selected by the user).

Illustrations that accompany text should appear adjacent to their first reference in the text so that the associated text and illustration can be viewed simultaneously.

You can see from these that the standard is helpful without being proscriptive and therefore different conventions used by different companies and organizations can be accommodated.

Like all standards, this documentation standard has to be adapted to the local situation where it is used. These should instantiate the advice in the standard to the local situation and define the specific structures and formats that should be used.

30.4 Document production

Document preparation is the process of creating a document and formatting it for publication. Figure 30.4 shows the document production process as being split into 3 stages namely document creation, polishing and production. Modern word processing systems are now integrated packages of software tools that support all parts of this process. However, it is still the case that for the highest-quality documents, it is best to use separate tools for some preparation processes rather than the built-in word processor functions. The three phases of preparation and associated support facilities are:

- 1. *Document creation* The initial input of the information in the document. This is supported by word processors and text formatters, table and equation processors, drawing and art packages.
- 2. Document polishing This process involves improving the writing and presentation of the document to make to make it more understandable and readable. This involves finding and removing spelling, punctuation and grammatical errors, detecting clumsy phrases and removing redundancy in the text. The process may be supported by tools such as on-line dictionaries, spelling checkers, grammar and style checkers and style checkers.
- 3. *Document production* This is the process of preparing the document for professional printing. It is supported by desktop-publishing packages, artwork packages and type styling programs.

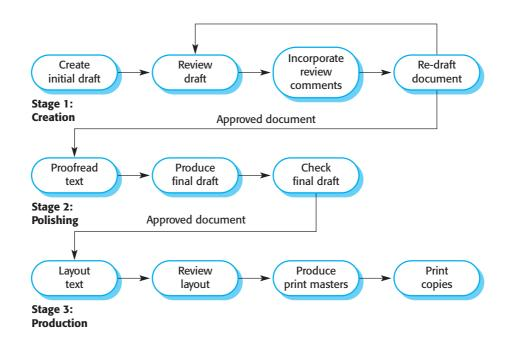


Figure 30.4 Document production

As well as these tools to support the document production process, configuration management systems, information retrieval systems and hypertext systems may also be used to support document maintenance, retrieval and management.

Modern word processing systems are screen based and combine text editing and formatting. The image of the document on the user's terminal is, more or less, the same as the final form of the printed document. Finished layout is immediately obvious. Errors can be corrected and layout improved before printing the document. However, programmers who already use an editor for program preparation may sometimes prefer to use a separate editor and text formatting system.

Text formatting systems such as Latex interpret a layout program specified by the document writer. Layout commands (often chosen from a standard, definable command set) are interspersed with the text of the document. The text formatter processes these commands and the associated text and lays the document out according to the programmer's instructions.

Text formatting systems can look ahead at the text to be laid out so can make better layout decisions than word processing systems whose working context is more restricted. Latex is also far better than word processor in handling mathematics and formulae. Because the commands are really a programming language, programmers often prefer them to word processors but other, nontechnical users usually find them more difficult to use.

The major disadvantage of text processors, once their programming has been mastered, is that they do not provide an immediate display of the output they

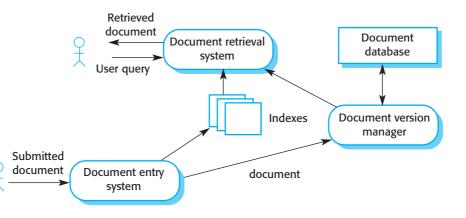


Figure 30.5 A document management system

produce. The user must process the text then display the output using a preview package. If a formatting or layout error is discovered, it cannot be fixed immediately. The original source must be modified and the preview process repeated. Thus, although they can result in higher quality documents, most users find text formatters more inconvenient than word processors.

The final stage of document production is a skilled task that, for documents with large print runs, should be left to professional printers. However, desktop publishing (DTP) systems, such as Quark Xpress, and graphics systems that support scanning and processing photographs and artwork (Photoshop) are now universally used. DTP systems partially automate the layout of text and graphics. They allow very fine-grain control over the layout and look of a document and can be used by engineers to produce finished system documentation.

The advantage of using a publishing system is that the cost of producing high-quality documents is reduced because some of the steps in the production process are eliminated. Even documents that are produced in small numbers can be produced to a high standard. The disadvantage of using desktop publishing systems is that they do not automate the skills of the graphic designer. Their seductive easeof-use means that unskilled users may produce unattractive and badly designed documents.

An enormous number of documents are produced in the course of a project and these need to be managed so that the right version of the document is available when required. If a project is distributed, copies of documents will be produced and stored at different locations and it is very important to maintain a 'master file' of documents which contains the definitive versions of each document. This helps minimize a very common problem that arises when users of a document make mistakes because they are not working from the current version of a document.

Each document should have a unique record and this can be used as a key in a document database record. However, retrieval by other fields such as the title and author should also be supported.

The basic problem with managing documents using a file system to store the documents and a database management system to maintain document information is that users have to be disciplined in the way they use they system. They must ensure that they check out a copy of the document from the system each time they need it rather than use a local copy on their computer or the copy that they have printed. In practice, achieving this level of discipline is difficult and errors are always likely to arise.

In very large projects, such as the software for an aircraft, specialized document management systems may be used that integrate the storage of the documents and the maintenance of document information (Figure 30.5). Document management software allows related documents to be linked, maintains records of who has checked out documents, may support the compression and de-compression of document text and provides indexing and information retrieval facilities so that documents can be found. Document management systems may also include version management facilities so that different document versions may be maintained.

30.4.1 On-line documentation

The on-line documentation delivered with a system can range from simple 'read me' files that provide very limited information about the software through interactive help systems to a complete web-based suite of system documentation including user manuals, tutorials, etc. However, for most applications, a hypertextbased help system is the most commonly provided on-line documentation. Sometimes, this is a built-in help system that is delivered as part of the application. More commonly, however, the help system is web-based so that users need an Internet connection to access the information.

The main advantage with on-line documentation is, of course, its accessibility. It is not necessary for users to find manuals, there is no possibility of picking up out-of-date documentation and search facilities can be used to locate information quickly. In principle, built-in help systems can have 'context awareness' so that they know what system features are being used. This means that they can give help to support the current user activities. Web-based help systems can be used to provide information to potential system buyers about the features of the system.

However, built-in and web-based help systems have several disadvantages, which means that many people still prefer paper-based documentation. These are:

- 1. They lack 'browsability' so that readers cannot easily skim through them to find the information they need. We often find it difficult to characterize the information we want from documentation although we can recognize it when we find it. Browsing is the key mechanism that we use when searching in this way. Browsing also offers opportunities for serendipitous discovery of system facilities that were unknown.
- 2. Screens still have a much resolution than paper and hence it is more difficult and tiring to read a document on the screen rather than on paper.
- 3. It is very easy for users to get lost in web-based help systems and they consequently find it difficult to navigate to where they want to go.

At the time of writing, tablets such as the iPad have only just been introduced and they have not yet had any impact on the ways that on-line documentation is accessed. It is possible that these will change the balance between paper and on-line documents and paper-based documentation will be less and less used.

When designing screen-based documentation, you should always bear these problems in mind. Consequently, although both screen-based and paper-based documents should be well-written, different designs are needed for electronic and paper documentation. Because of the differences between screens and paper, simply converting a word processor document to a set of web pages rarely produces high-quality on-line documentation.

Online documentation is part of more general user support systems that provide help and support to system users. These are discussed in some detail by Dix *et al.* (2004) and Shneiderman and Plaisant (2004)

KEY POINTS

Software documentation is used to describe the system to its users and to software engineers who are responsible for maintaining the system.

Documentation at different levels of detail should be developed for different types of user.

Agile methods try to eliminate documentation as it is often out of date and little used. However, some user documentation is necessary for almost all systems and documentation on the system requirements and architecture is useful for system maintenance.

Document quality is very important if documents are to be useful. Documents should be well-structured and written using simple and clear language.

Documentation standards may be process standards, defining how documents should be produced, product standards, defining document organization or document interchange standards.

Document management systems may be used in very large projects to ensure that documentation is maintained and readily accessible.

FURTHER READING

The Art of Technical Documentation 2nd ed. This book is primarily aimed at technical writers and prospective technical writers and is not specific to software documentation. However, it includes good general advice on document presentation and style. (K. Haramundanis, Woburn-MA: Butterworth-Heinemann, 1998)

Writing for Science and Engineering: Papers, Presentations and Reports. Again, this is a general book on documentation. It is more detailed than Haramundanis's book and includes very specific advice and checklists on structure and style. (H. Silyn-Roberts. Woburn-MA: Butterworth-Heinemann, 2000)

Read Me First: A Style Guide for the Computer Industry. This book includes specific information and advice on writing style for software and hardware documents. Includes information on writing for international audiences. It was originally developed for people involved in writing documentation for Sun software and hardware systems. (3rd edition, Sun Technical Publications, 2010)

Writing for the Web. Neilsen is an eminent user interface design consultant and he has put together a comprehensive site with lots of advice about writing for the web, which is also generally relevant for online documentation. (J. Neilsen. http://www.useit.com/papers/webwriting/)

REFERENCES

Dix, A., Finley, J., Abowd, G. and Beale, R. 2004. *Human-Computer Interaction*, 3^{rd} ed. London: Prentice-Hall.

Garg, P. K. and Scacchi, W. 1990. 'A hypertext system to maintain software lifecycle documents'. *IEEE Software*, 7 (3), 90–8.

IEEE, 1987. *IEEE Standard for Software User Documentation*, IEEE-Std1063-1987. New York: Institute of Electrical and Electronics Engineers.

IEEE, 2001. Draft Standard for Software User Documentation, IEEE-Std1063/D5.1. 2001. New York: Institute of Electrical and Electronics Engineers.

Shneiderman, B. and Plaisant, C. 2004. *Designing the User Interface*. Boston: Addison Wesley.

EXERCISES

30.1 Explain why documentation on the system requirements and architecture is important for system maintenance.

30.2 Look at the documentation provided for a system that you commonly use. Write a brief assessment of how useful this is to (a) novice users and (b) experienced users.

30.3 What problems might arise in interchanging documents when a system is being developed by a team with members in India and Canada.

30.4 Using the advice on writing clearly given here, assess the quality of writing in some documents that you use. Rewrite a section of these documents to make it easier to understand.

 $30.5\,$ Explain why it may be necessary to use a document management system for very large projects.